×

MONTHLY RUBBER STATISTICS MALAYSIA, APRIL 2018

Natural rubber production dropped 22.7 per cent in April 2018

Natural rubber production in April 2018 was **35,845** tonnes, dropped by **22.7** per cent as compared to **46,381** tonnes in March 2018. For year-on-year, the production also showed a decrease of **27.1** per cent.

Average price of Latex Concentrate was **445.48** sen per kilogramme, decreased by **5.5** per cent as compared to March 2018 and the average price of Standard Malaysian Rubber 20 (S.M.R 20) also decreased by **4.6** per cent to **528.90** sen per kilogramme.

Exports of natural rubber amounted to **53,203** tonnes, dropped by **7.7** per cent than the previous month. Five main destinations of natural rubber exports were China, Germany, Iran, Turkey and Finland.

Domestic consumption of natural rubber also declined by **4.8** per cent in April 2018 to **43,527** tonnes. Natural rubber is widely used in the rubber glove industry with consumption of **32,893** tonnes or **75.6** per cent of the total natural rubber domestic consumption.

Stock of natural rubber recorded at the end of April 2018 decreased **9.8** per cent from **281,741** tonnes to **254,081** tonnes.

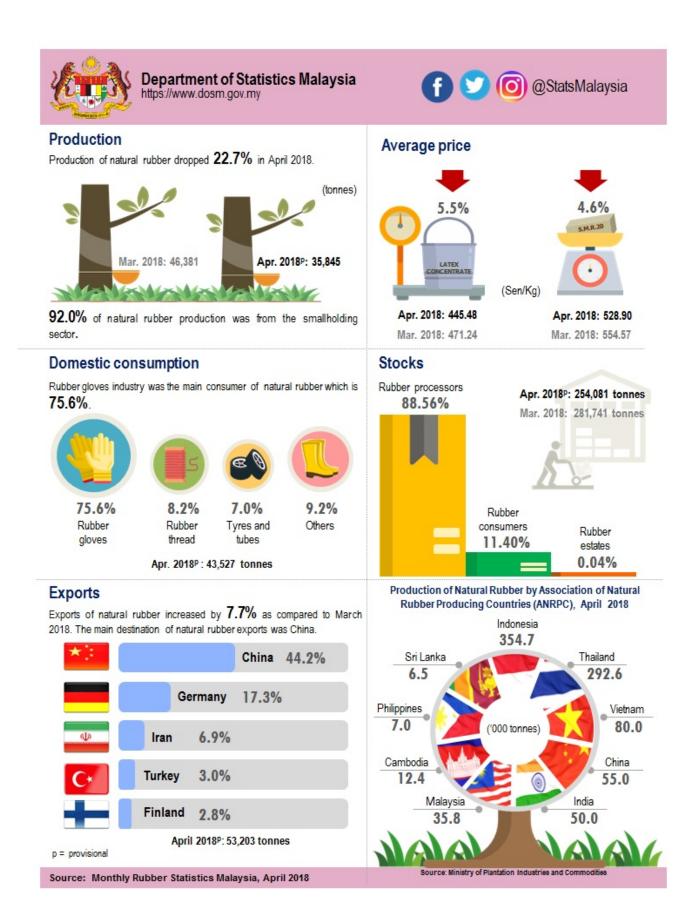
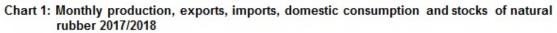
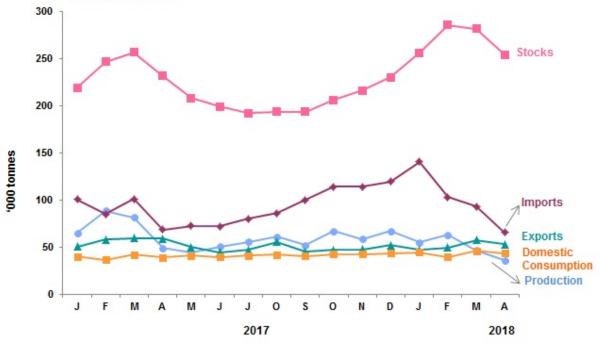


Table 1 presents the principal statistics of rubber for April 2018 while Chart 1 shows the monthly time series from April 2017 to April 2018.

Principal Statistics	April 2017	March 2018	April 2018	Change month-on-month April 2018/ March 2018 (%)	Change year-on-year April 2018/ April 2017 (%)
Production (tonnes)	49,144	46,381	35,845	-22.7	-27.1
Exports (tonnes)	59,074	57,658	53,203	-7.7	-9.9
Imports (tonnes)	68,476	92,944	65,299	-29.7	-4.6
Domestic consumption (tonnes)	39,168	45,704	43,527	-4.8	11.1
Closing stocks (tonnes)	231,677	281,741	254,081	-9.8	9.7
Number of paid workers (estate)	9,632	10,271	10,255	-0.2	6.5
Salaries & wages (estate) (RM'000)	11,468	12,549	11,989	-4.5	4.5

Table 1: Principal statistics of rubber, April 2018





*Notes:

DataforApril2018isprovisional.Thedata will be updated based on the latest available figures and subsequently published in the May2018 publication.

Released By:

THE OFFICE OF CHIEF STATISTICIAN MALAYSIA DEPARTMENT OF STATISTICS, MALAYSIA T DrUzir_Mahidin () Or_Uzir

#myHariBulan# #myBulan# #myTahun#

Contact person:

Ho Mei Kei Public Relation Officer Strategic Communication and International Division Department of Statistics, Malaysia **Tel :** +603-8885 7942 **Fax :** +603-8888 9248 **Email :** mkho[at]dosm.gov.my

Contact person:

Baharudin Mohamad Public Relation Officer Strategic Communication and International Division Department of Statistics Malaysia Tel : +603-8090 4681 Fax : +603-8888 9248 Email : baharudin[at]dosm.gov.my

Copyright ©2025 Department of Statistics Malaysia Official Portal. All Rights Reserved.