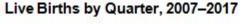
LIVE BIRTHS AND DEATHS SECOND QUARTER (Q2) 2017, MALAYSIA

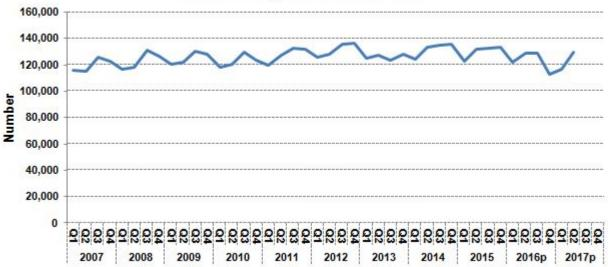
1. Live Births



[Table 1] Number of live births and percentage change

Live births	2015	2016 ^p				2017 ^p			
		Apr.	May	June	Apr June	Apr.	May	June	Apr June
Number ('000)	521.1	42.5	43.2	43.4	129.1	42.8	42.3	44.2	129.3
Year-on-year change (%)	-1.4	1.0	-5.3	-2.0	-2.3	0.7	-2.1	1.8	0.2





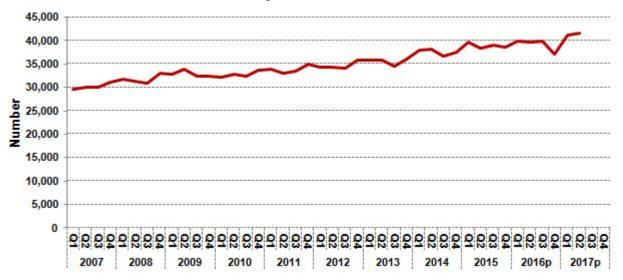
2. Deaths



[Table 2] Number of deaths and percentage change

Deaths	2015	2016P				2017 ^p			
		Apr.	May	June	Apr June	Apr.	May	June	Apr June
Number ('000)	155.8	13.6	13.3	12.7	39.6	13.3	14.1	14.3	41.7
Year-on-year change (%)	3.6	10.6	0.8	-0.8	3.4	-2.2	6.0	12.6	5.3

Deaths by Quarter, 2007-2017



Notes:

- 1. Prefers to preliminary.
- 2. Births and deaths statistics 2016 and 2017 are preliminary figures which do not include late registrations.
- 3. Quarterly period: Q1 = January-March; Q2 = April-June; Q3 = July-September; Q4 = October-December.
- 4. Births and deaths statistics 2016 will be finalised after 31st October 2017 through the publication of Vital Statistics, Malaysia, 2017.

- ✓ Live births refers to births with signs of life during delivery although for a very short period
- ✓ Deaths refers to disappearance of all evidence of life at any time after life birth has taken place

Released By:

THE OFFICE OF CHIEF STATISTICIAN MALAYSIA DEPARTMENT OF STATISTICS, MALAYSIA #myHariBulan# #myBulan# #myTahun#

Contact person:

Ho Mei Kei Public Relation Officer Corporate and User Services Division Department of Statistics, Malaysia

Tel: +603-8885 7942 **Fax**: +603-8888 9248

Email: mkho[at]stats.gov.my

Contact person:

Baharudin Mohamad Public Relation Officer Strategic Communication and International Division Department of Statistics Malaysia

Tel: +603-8090 4681 Fax: +603-8888 9248

Email: baharudin[at]dosm.gov.my

Copyright © 2025 Department of Statistics Malaysia Official Portal. All Rights Reserved.