×

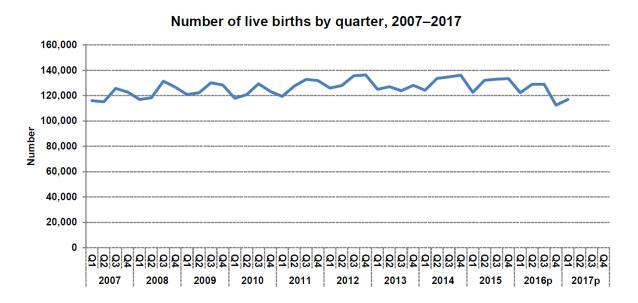
# LIVE BIRTHS AND DEATHS FIRST QUARTER (Q1) 2017, MALAYSIA

### 1. Live Births



[Table 1] Number of live births and percentage change

	2015	2016 <sup>p</sup>				2017 <sup>p</sup>			
Live births		Jan.	Feb.	Мас	Jan Mac	Jan.	Feb.	Мас	Jan Mac
Number ('000)	521.1	42.7	39.3	40.3	122.3	39.7	36.2	41.4	117.3
Year-on-year change (%)	-1.4	-2.5	4.0	-1.7	-0.2	-7.0	-7.9	2.7	-4.1

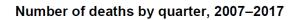


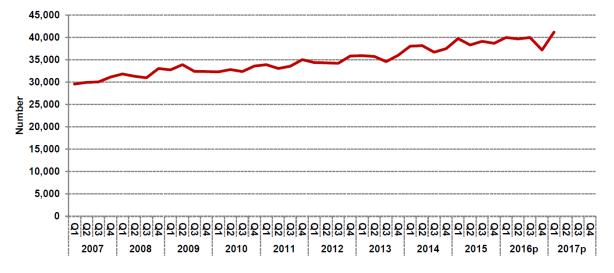
#### 2. Deaths



## [Table 2] Number of deaths and percentage change

	2015	2016 <sup>p</sup>				2017 <sup>p</sup>			
Deaths		Jan.	Feb.	Мас	Jan Mac	Jan.	Feb.	Мас	Jan Mac
Number ('000)	155.8	13.0	12.6	14.4	40.0	13.8	12.9	14.4	41.2
Year-on-year change (%)	3.6	-7.8	3.3	7.5	0.8	6.2	2.4	0.0	3.0





Notes:

- 1. <sup>p</sup> refers to preliminary.
- 2. Births and deaths statistics 2016 and 2017 are preliminary figures which do not include late registrations.
- 3. Quarterly period: Q1 = January-March; Q2 = April-June; Q3 = July-September; Q4 = October-December.
- 4. Births and deaths statistics 2016 will be finalised after 31<sup>st</sup> October 2017 through the publication of Vital Statistics, Malaysia, 2017.

- ✓ Live births refers to births with signs of life during delivery although for a very short period
- ✓ Deaths refers to disappearance of all evidence of life at any time after life birth has taken place

#### **Released By:**

## THE OFFICE OF CHIEF STATISTICIAN MALAYSIA DEPARTMENT OF STATISTICS, MALAYSIA #myHariBulan# #myBulan# #myTahun#

#### **Contact person:**

Ho Mei Kei Public Relation Officer Corporate and User Services Division Department of Statistics, Malaysia **Tel** : +603-8885 7942 **Fax** : +603-8888 9248 **Email** : mkho[at]stats.gov.my

#### **Contact person:**

Baharudin Mohamad Public Relation Officer Strategic Communication and International Division Department of Statistics Malaysia Tel : +603-8090 4681 Fax : +603-8888 9248 Email : baharudin[at]dosm.gov.my

**Copyright ©2025 Department of Statistics Malaysia Official Portal. All Rights Reserved.**