

QUARTERLY CONSTRUCTION STATISTICS, MALAYSIA FIRST QUARTER 2025

The Construction sector soared by 16.6 per cent with the work done value amounting to RM42.9 billion in the first quarter of 2025

PUTRAJAYA, MAY 9, 2025 – The Construction sector in the first quarter of 2025 recorded a growth in the value of work done of 16.6 per cent with a value of RM42.9 billion. The Department of Statistics, Malaysia (DOSM) reported today on the release of **Quarterly Construction Statistics, Malaysia, First Quarter 2025**.

Commenting on the latest Construction sector's performance report, Dato' Sri Dr. Mohd Uzir Mahidin, the Chief Statistician said, "The value of work done in the Construction sector continued its upward trend in the first quarter of 2025, recording a moderate increase of 16.6 per cent (Q4 2024: 23.1%). The performance was mainly driven by continued expansion in the Special trade activities and Residential buildings sub-sectors, which posted double digit growth of 35.5 per cent and 27.0 per cent, respectively. The Non-residential buildings sub-sector also showed an increase of 21.0 per cent. Meanwhile, the Civil engineering sub-sector remained positive with marginal growth of 3.7 per cent."

The Chief Statistician further elaborated, "Of the RM42.9 billion in work done value recorded in the first quarter of 2025, RM15.7 billion or 36.6 per cent was attributed to the Civil engineering sub-sector, primarily driven by the Construction of roads and railways (RM7.9 billion) and utility projects (RM6.0 billion). Meanwhile, the value of work done for Non-residential buildings and Residential buildings was RM12.3 billion (share: 28.8%)

and RM9.9 billion (share: 23.0%), respectively. The Special trade activities contributed RM5.0 billion (share: 11.6%), largely in Site preparation (RM1.3 billion); Electrical installation (RM1.2 billion); and Plumbing, heat and air-conditioning installation (RM1.1 billion) activities."

Elaborating the Construction sector by the project owner, Dato' Sri Dr. Mohd Uzir Mahidin stated, "The private sector remained the main impetus to the growth in this quarter, with an increase of 23.7 per cent (Q4 2023: 32.9%) propelled by Special trade activities (40.9%) and Residential buildings (26.5%). The value of work done by the private sector amounted to RM27.0 billion or 62.9 per cent of the total construction work done value. In contrast, the public sector contributed RM15.9 billion or 37.1 per cent of total work done, with a growth of 6.3 per cent (Q4 2024: 8.8%). The growth was fueled by Residential buildings (34.8%) and Special trade activities (24.5%) sub-sectors, totalling RM0.7 billion and RM1.5 billion, respectively."

Construction sector by state showed nearly 63.4 per cent of the work done value in the first quarter of 2025 was concentrated in Selangor, Johor, Wilayah Persekutuan (Kuala Lumpur, Putrajaya and Labuan) and Sarawak. The construction work done value in Selangor amounted to RM11.1 billion or 25.9 per cent, attributed to Civil engineering (RM4.3 billion) and Residential buildings (RM2.9 billion) sub-sectors. Meanwhile, Johor ranked second with a value of RM7.7 billion or 18.0 per cent, mainly bolstered by the Non-residential building sub-sector (RM3.6 billion). The work done value in Wilayah Persekutuan was RM4.5 billion (10.6%) while Sarawak recorded RM3.9 billion (9.0%).

ASEAN-Malaysia 2025 Chairmanship: The Department of Statistics Malaysia (DOSM) will chair the 15th ASEAN Community Statistical System Committee (ACSS15) which aims to strengthen the statistical cooperation towards sustainable regional development.

The Government of Malaysia has declared October 20th as National Statistics Day (MyStats Day), with the theme 'Statistics is the Essence of Life.' Meanwhile, the Fourth World Statistics Day will be celebrated on 20th October 2025, with the theme 'Driving Change with Quality Statistics and Data for Everyone'.

OpenDOSM NextGen is a medium that provides data catalogue and visualisations to facilitate users' analysis and can be accessed through <u>https://open.dosm.gov.my</u>.

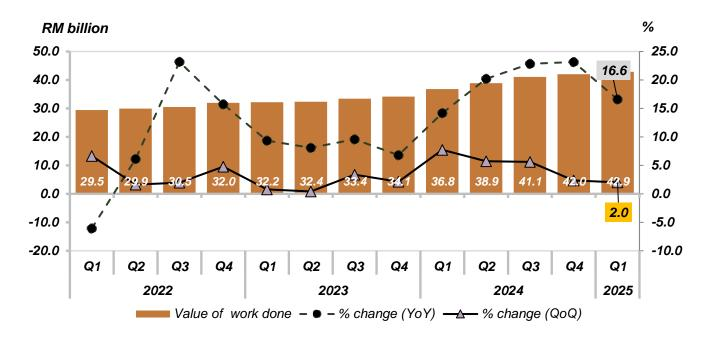
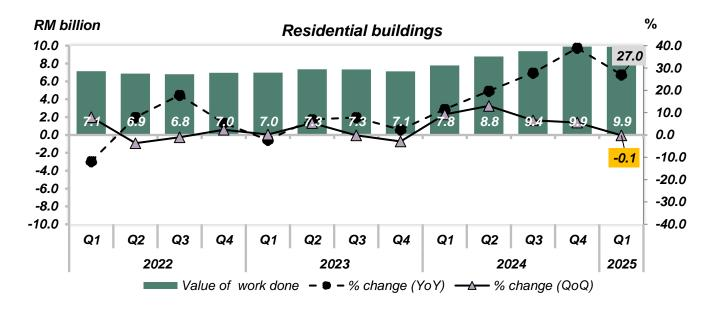


Chart 1: Value of Work Done and Percentage Change, Q1 2022 - Q1 2025

Chart 2: Value of Work Done and Percentage Change by Residential buildings sub-sector, Q1 2022 - Q1 2025



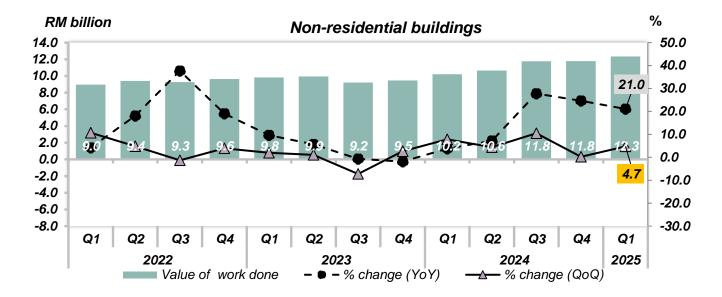
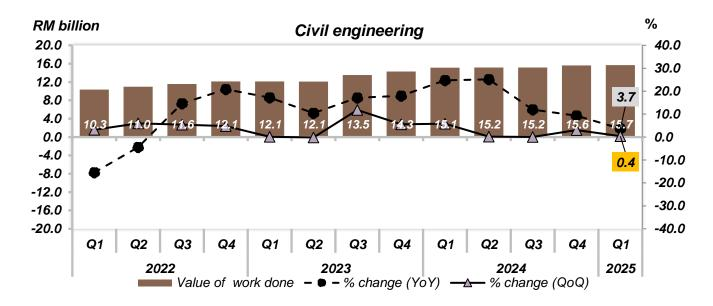


Chart 3: Value of Work Done and Percentage Change by Non-residential buildings sub-sector, Q1 2022 - Q1 2025

Chart 4: Value of Work Done and Percentage Change by Civil engineering sub-sector, Q1 2022 - Q1 2025



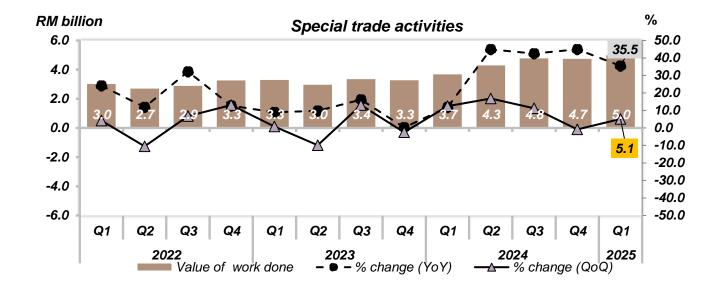


Chart 5: Value of Work Done and Percentage Change by Special trade activities sub-sector, Q1 2022 - Q1 2025

Released by:

THE OFFICE OF CHIEF STATISTICIAN MALAYSIA DEPARTMENT OF STATISTICS MALAYSIA 9 MAY 2025